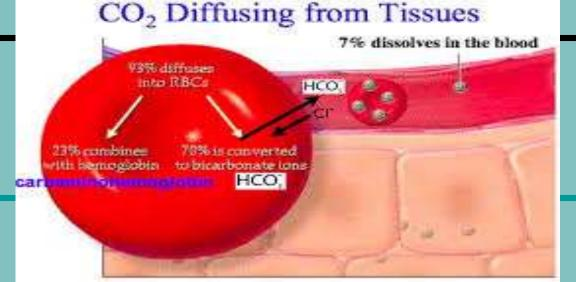
CARBON DIOXIDE



Лектор: доц. д-р В. Данчева, дм

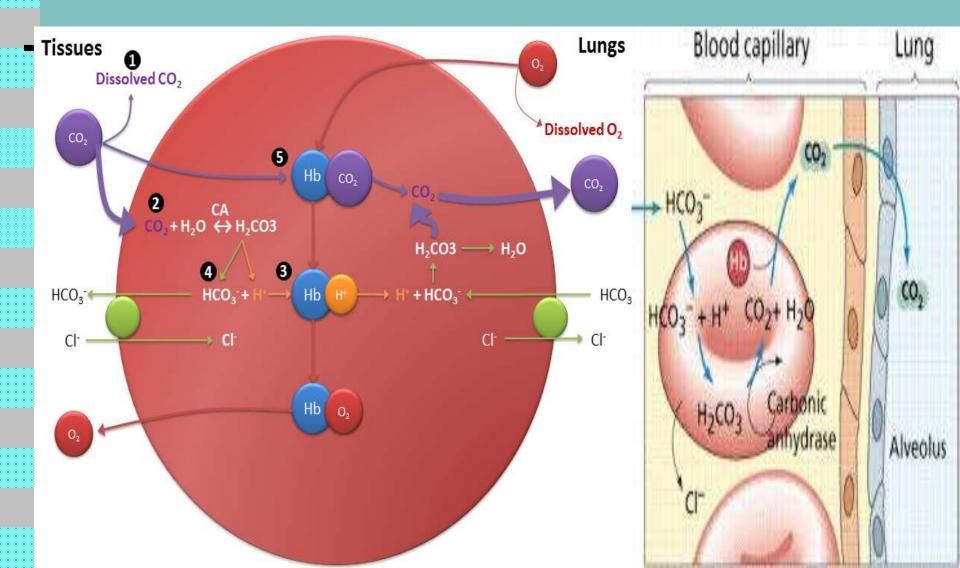
Sources and uses

- □ Carbon dioxide (CO₂) is a **normal constituent** of the atmosphere, which occurs naturally in a concentration of 0,03% by volume. In the human body, it is a major **cellular buffer**.
- □ Carbon dioxide is one of the gases found in mines, natural gas wells, silos, the holds, where fermentation has occurred.
- Carbon dioxide is widely used in industry and research laboratory, mainly as a refrigerant and a chilling agent. Gaseous CO₂ is used in the textile, leather and paint industries and in the manufacture of drugs and carbonated drinks.



- 1.Transport of CO₂ from tissue to the lungs. About 7% of CO₂ is is dissolved in plasma.
- 2. Most CO_2 (70%) is transported in the form of biocarbonate ion (HCO_3^-) after the reaction with water molecules to form carbonic acid (H_2CO_3) is accelerated by **carbonic anhydrase** (**CA**).
- 3. The reaction to form HCO₃⁻ is further accelerated by the removal of H⁺ by deoxy-haemoglobin.
- 4. The HCO₃⁻ produced by this reaction cannot pass through the cell membrane and is transported by the Cl⁻/HCO₃⁻ exchanger.
- 5. The remaining 23% of CO_2 is transported as carbamino-haemoglobin. In the lungs, each process works in reverse leaving deoxy-haemoglobin free to bind to O_2 .

Transport of CO₂



Bicarbonate and blood pH

CO₂ reacts with water to produce H⁺ and HCO₃ in a two-step process:

$$CO_2 + H_2O \leftrightarrow H_2CO_3$$
 (1)

$$H_2CO_3 \leftrightarrow H^+ + HCO_3^-$$

Acute and chronic effects

 There are no symptoms of toxicity if the carbon dioxide concentration is below 3%. When the CO₂ level reaches 5%, the respiratory center is stimulated and marked dyspnea becomes obvious. Dilation of peripheral arterioles and depression of myocardial contractility soon is followed by stimulation of the central nervous system by means of peripheral chemoreceptors. These reflexes invoke a sympathoadrenal response with increase in myocardial and vasomotor activity. The individual develops a headache and is observed to be flushed, diaphoretic, tachycardic and hypertensive.

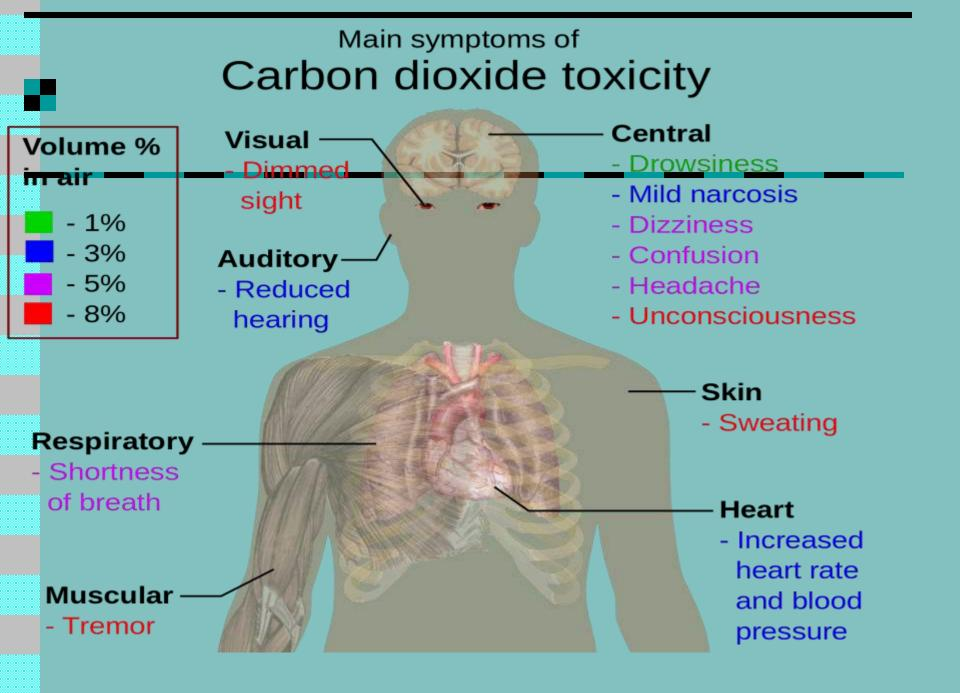
Loss of consciousness usually occurs when the concentration of the gas reaches 10%. Coma, convulsions and death occur when the CO₂ concentration is about 25%.

Lake Nyos: Carbon Dioxide



□ A natural disaster in 1986 shows the toxicity of carbon dioxide in high concentrations. A massive release of CO₂ from Lake Nyos, Cameroon, a volcanic crater, killed 1700 people. Clinical findings were compatible with asphyxia rather than an irritant gases cause. Survivors experienced headache, weakness, malaise, limb swelling, and cough.

 Prolonged (chronic) exposure is improbable under most condition. Respiratory acclimatization to 3% carbon dioxide has been demonstrated by several investigators. Prolonged exposure to 1,5% CO₂ results in respiratory acidosis. Sevel and Freedman described cerebral and retinal degeneration in patients, who survived CO₂ asphyxia. Specifically, they reported headache, photophobia, abnormalities of eye movements, constriction of peripheral visual field, deficient dark adaptation, depression and irritability.



Treatment

The treatment of overexposure to CO_2 consists of removing the patient from area and we have to ensure that the rescuers are not overexposed. Immediate administration of oxygen and cardiopulmonary life support are the basis of emergency care.